Income Inequality Trends in sub-Saharan Africa



Divergence, Determinants and Consequences

Overview



Edited by Ayodele Odusola, Giovanni Andrea Cornia, Haroon Bhorat and Pedro Conceição

Copyright © 2017 United Nations Development Programme Regional Bureau for Africa 1 UN Plaza, New York, NY 10017, USA africa.undp.org



Designed and printed:
Printed on FSCTM certified paper and with vegetable-based inks.
The printed matter is recyclable.

ISBN: 978-92-1-126424-1

Cover: An aerial view of the gated community of Lake Michelle (left) which is located on the outskirts of Cape Town, South Africa, and is directly adjacent to Masiphumelele township (right).

Photography by Johnny Miller

Income Inequality Trends in sub-Saharan Africa

Divergence, Determinants and Consequences

Overview



Preface

The September 2015 adoption of the 2030 Agenda for Sustainable Development and its 17 Sustainable Development Goals (SDGs) has drawn considerable attention to income inequality in sub-Saharan Africa (SSA). To achieve the goal of 'leaving no one behind' by 2030, the UNDP Regional Bureau for Africa feels very strongly that inequality levels, trends, determinants and consequences in the region must be documented properly. UNDP considers the 2030 Agenda to be an integrated and indivisible agenda; it must be understood that by addressing the challenge of equity, progress towards achieving the SDGs is accelerated. This book explores these issues systematically and draws relevant lessons that could help reduce inequality in SSA. To overcome problems caused by the scarcity and inconsistency of the data on inequality, this book also builds an Integrated Inequality Dataset for SSA (IID-SSA).

Although the average unweighted Gini for SSA declined by 3.4 percentage points between 1991 and 2011, SSA remains one of the most unequal regions globally. Indeed, 10 of the 19 most unequal countries globally are in SSA and seven outlier African countries are driving this inequality. Between 1991 and 2011, a clear bifurcation in inequality trends existed across countries in the region. Furthermore, 17 countries (predominantly agricultural economies from West Africa and a few from other regions) experienced declining inequality, whereas 12 countries, predominantly in Southern and Central Africa and economies characterised by an important oil and mining sector, recorded an inequality rise.

The basic structural drivers of inequality can be divided into three groups: (i) the highly dualistic economic structure, with limited employment of the labour elite in the government, multinational companies (MNCs) and the resource sector, whereas the majority of labour earns much lower incomes in the informal or subsistence sector; (ii) the high concentration of physical capital, human **capital and land**, especially in the economies of East and Southern Africa, in certain groups or regions; and (iii) the limited distributive capacity of the state, which often manifests in the 'natural resource curse', the urban bias of public policy and ethnic and gender inequalities. When growth occurs in sectors characterised by high asset concentration, high capital absorption and skilled-labour intensity, such as mining, finance, insurance, and real estate (FIRE) and the public sector, overall inequality rises. By contrast, inequality falls or remains stable if growth takes place in labour-intensive manufacturing, construction and agriculture.

This book considers inequality as a byproduct of regressive taxes, unresponsive wage structures and inadequate investment in education, health and social protection for vulnerable and marginalized groups. Indeed, the distributional impact of fiscal policies in the region has eroded, with 29 of the 47 countries where data are available showing a decline in the distributional effectiveness of their fiscal policy. Although subsidies and transfers are mostly equalising, inequality-induced tax regressivity is a common phenomenon, where most countries with a revenue-to-GDP ratio of 20 per cent and above have Gini coefficients of 0.5 or more.

This book succinctly establishes equalising and disequalising factors. The key equalising factors include: (i) an improved distribution of human capital (particularly secondary education), which was found to encourage state authorities to use its increased supply to build a fairer society; (ii) increased direct taxation and efficiency of tax administration, as well as increased well-targeted social expenditure, which reduced inequality; (iii) enhanced productivity in the agricultural sector, which is an important factor in labour reallocation to other sectors of the economy and has helped to reduce rural poverty, rural poverty gaps and inequality; and (iv) the process of structural transformation, which is path-dependent. A country's current productive capabilities embodied in its export structure influence the extent to which it can shift production toward increased manufacturing activity.

The most critical disequalising factors include: (i) rising foreign direct investments (FDI) in extractive industries and a surge of terms of trade in resource-rich countries, which polarize income disparities; (ii) a suboptimal structural transition of the economy from a low-inequality crop agriculture to highinequality sectors such as livestock production, commerce, transport, and formal and informal services in both urban and rural areas, which drives inequality in a number of countries; and (iii) an unequal distribution of socioeconomic and physical facilities (e.g. roads, electricity, schools, hospitals, water and sanitation) between rural and urban areas and across regions, which drives income disparities.

This book reveals issues requiring further investigation and priority attention. First, no clear link exists between resource dependence and inequality. There are, however, specific features of resource-dependent growth, which present obvious inequality risks, such as the risks of illicit outflows and weakening governance institutions that could lead to a classic case of the resource curse. Second, Africa lags behind other regions of the world with regard to the demographic transition. Although the relationship between poverty rate and population variables is positive, the relationship between population growth and inequality reduction creates a puzzle. Most countries with a fertility rate of 6.0 children per woman are associated with a low Gini (less than 0.44), while most countries classified as advanced in the demographic transition have Gini coefficients of 0.54 and above. Third, the intensity of multidimensional poverty tends to drive conflicts; yet contrary to expectation, the relationship between conflicts and inequality is negative. For instance, most countries with a poverty headcount of over 60 per cent are also experiencing intense conflicts (e.g. Burundi, Central African Republic and Democratic Republic of the Congo), while countries with the highest level of inequality (e.g. Botswana, South Africa and Namibia) are categorized as non-conflict-prone countries. This finding recalls the words of the famous British political scientist, Harold Laski, who wrote "A State divided into a small number of rich and a large number of poor will always develop a government manipulated by the rich to protect the amenities represented by their property."

The determinants of income inequality in SSA are multi-dimensional and complex; there is no one 'silver bullet' to address its challenge. Multiple responses are required. For instance, this innovative book has shown that education is key to social mobility but it cannot generate the quantum of jobs needed to tackle the 'time bomb' of the youth bulge without strong institutions and sound economic reforms that prioritize agricultural modernization, national and regional value chains, and industrialisation. Unequal distribution of national resources is an important factor driving inequality in Africa. In this regard, the view expressed by Nelson Mandela during his 1996 State of the Nation Address is fitting: "We must work together to ensure the equitable distribution of wealth, opportunity and power in our society." Promoting progressive taxation, addressing unequal access to land and enhancing the efficiency of social protection and distributional effectiveness of fiscal policies are vital to address income disparities in Africa.

This book has also brought to the fore the relevance of Franklin D. Roosevelt's conclusion on the role of the state in addressing inequality: "The test of our progress is not whether we add more to the abundance of those who have much; it is whether we provide enough for those who have too little." When prosperity is generated through the market, hard-to-reach communities, excluded groups and marginalized individuals do not benefit from the growth process. Ensuring that these groups do benefit from the process is vital to promoting equity. Expanding and targeting

equalising social protection mechanisms is a powerful tool to achieve Roosevelt's objective of providing enough to those who have too little. An important solution to the equity challenge is equal treatment of 'the unequals'. The unequal treatment of all regions, as well as urban and rural areas, is one of the causes of the rising trend of regional and spatial poverty and inequality. Equal treatment of the 'unequal' promotes prosperity, peace and sustained development.

Lessons learned from SSA have shown that policies that help reduce poverty are not necessarily the same as those that help reduce income inequality. For instance, quality education and enhanced productivity are potent tools for poverty reduction, yet if unaccompanied by progressive taxation and well-targeted social protection, they could accelerate income disparities. Promoting complementary policies that help address poverty and income inequality are vital to shifting the current trends of diverging inequality into converging trends of falling inequality across the region. The following are key to address income disparities: accompany demographic transition with strong social protection; adopt macroeconomic policies that reverse the emerging deindustrialisation; and increase the productivity of the informal sector. To ensure that policy design is evidence-based, increasingly governments and international agencies need to invest massively in generating regular data on inequality, including gender, ethnic and regional disaggregated inequality.

Extreme inequality is detrimental to growth and development, as well as to peace and security. To achieve the SDGs, governments, private sector actors, civil society organizations and development partners must focus on rapidly reducing poverty and income disparities simultaneously.

I would like to conclude with a quote from former President Mandela:

"As long as poverty, injustice and gross inequality persist in our world, none of us can truly rest."

Abdoulaye Mar Dieye

Assistant Administrator and Director UNDP Regional Bureau for Africa

Modouly. Day; ETE

Acknowledgments

The book, Income Inequality Trends in sub-Saharan Africa: Divergence, Determinants and Consequences, was prepared by UNDP Africa's internal and external experts. It benefitted from the overall and strategic guidance of Abdoulaye Mar Dieye, Director, UNDP Regional Bureau for Africa (RBA). The corporate guidance from Selim Jahan, Director, UNDP Human Development Report Office, and the administrative guidance from Ruby Sandhu-Rojon, RBA Deputy Director, are duly acknowledged. The entire preparation process and the overall technical editorial works were coordinated by Ayodele Odusola, Chief Economist and Head of the Strategy and Analysis Team, UNDP Africa.

Special thanks go to Pedro Conceição for initiating the project. Sincere thanks to the four editors (Ayodele Odusola, Giovanni Andrea Cornia, Haroon Bhorat and Pedro Conceição) for in-depth and policy-oriented analysis of the book. The contributions from the authors of the various chapters are also sincerely acknowledged. They enhanced the robustness and analytical rigour of the book. The hard work and commitment of other members of the Inequality Project Team, comprising Angela Lusigi, Eunice Kamwendo, Yechi Bekele, Jonas Mantey, James Neuhaus, Sallem Berhane and Ahmadou Mboup is acknowledged. Special appreciation to James Neuhaus for his multi-tasking and indefatigable role in the preparation of this book.

The analytical reviews and insights that enhanced the quality of the various chapters of the book came from a number of UNDP Africa economists (national and international economists from UNDP Country Offices)

and their contributions are highly appreciated. The book benefitted from the work of Lamine Bal, Sandra Macharia, Feriel Zemzoum and Rebecca Moudio who translated the key messages into communication products, and from the class of 2017 Data Visualization students at The New School in New York who carried out the data visualisations.

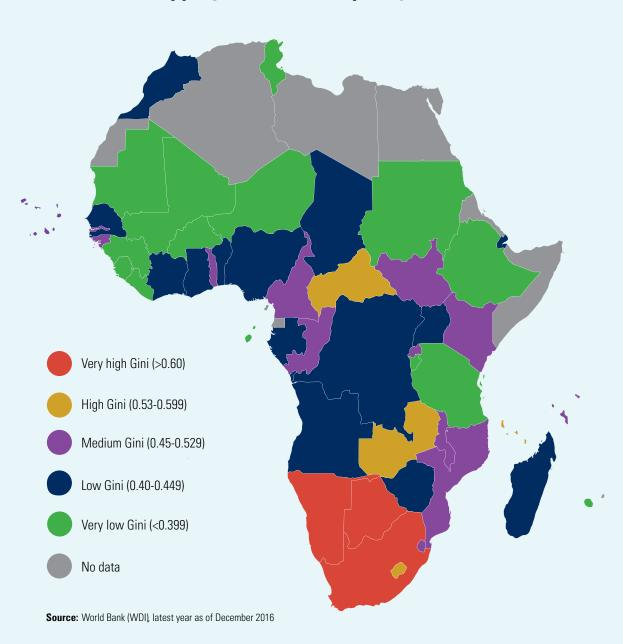
The invaluable ideas gathered during the interactive session in April 2015 with colleagues from the African Region of the World Bank in Washington, D.C.; the RBA Seminars dedicated to the inequality project in 2015 and 2016 in New York; the interactive sessions held with UNDP colleagues (including Abdoulaye Mar Dieye, Selim Jahan, Nik Sekhran and RBA economists), the United Nations University World Institute for Development Economics Research (UNU-WIDER) 30th Anniversary Conference in Helsinki in September 2015; and the African Economic Conference in Kinshasa in December 2015 provided substantial value to the book.

The dedication and hard work of the lead editor, Barbara Hall, enhanced the readerfriendliness and clarity of the book. The complementary editing and proofreading by Leah Brumer, Susan C. Greenblatt and Sarah Marriott are also acknowledged. The book was translated from English to French by Solten Group, edited by Adla Kosseim, Julie Perry, Fola Yahaya (Strategic Agenda), Enganobel Armand Poquelin and printed by GSB Digital. Thanks to Jennifer Bergamini (Alamini Creative Group) for designing the main book and Lillan Munch (Phoenix Design Aid) for typesetting the overview.

Contents

Preface Acknowledgments	ii vi
Introduction and motivation	1
Inequality and progress towards achieving the Sustainable Development Goals in sub-Saharan Africa	4
Methodological approaches	7
Synopsis of the main findings	8
Recommendations and issues requiring further attention	32
References	36
Annex 1, Table of contents of the book	38
Annex 2, Acronyms and abbreviations	43

Mapping of income inequality in Africa



The issue of inequality in SSA has received limited attention historically from a research, policy and political perspective.

Introduction and motivation

Sub-Saharan Africa (SSA) recorded a remarkable economic performance in the first 15 years of the 21st Century. Such an encouraging trend, which reversed the stagnation or decline of the prior 25 years, was accompanied by a perceptible, modest, but uneven decline in aggregate poverty, together with substantial cross-country variation in the poverty-reducing power of growth. This is reflected in, and partially driven by, the variation of inequality levels and trends among the African countries. Proper documentation of inequality levels and trends in the region is therefore essential to better understand the slow and varying rate of decline of poverty reduction in the region. To this end, this book, an outcome of a comprehensive study of income inequality in SSA, documents the initial conditions and changes in income inequality that have taken place in the region since the early 1990s. It proposes hypotheses to account for this experience and draws relevant lessons that could help accelerate reduction in income disparities.

This book is timely and long overdue. Indeed, with rare exceptions (Anyanwu Erhijakpor and Obi, 2016), as in the case of the typical debate on the 'rural-urban income gap', the inequality issue in SSA has received limited attention historically from a research, policy and political perspective. As elsewhere, in the early post-independence decades, the policy

imperative was to modernize the economy and grow, whereas in the 1980s and 1990s, the focus shifted to managing the foreign debt and stabilizing the macroeconomy. More recently, with the adoption of the Millennium Development Goals (MDGs) in 2000, priority shifted to reducing poverty and meeting the predominantly social MDGs. In addition, in September 2015, reducing poverty and inequality became the overarching goal of the 2030 Agenda for Sustainable Development.

Yet, interest in income and asset distribution increased gradually over the course of the 2000s, including in Africa, for a variety of reasons. What explains this change in focus for both research and policy design? First, the very trend of rising inequality deserved closer attention. The domestic and external liberalisation of the 1980s and 1990s led, in several cases, to a surge in inequality. This exacerbated the income polarisation that a number of African economies inherited upon independence.

Second, a growing body of theoretical and empirical literature has documented the detrimental effects of high and/or rising inequality on long-term growth (e.g. Voitchovsky, 2011; IMF, 2014); on the growth elasticity of poverty reduction (e.g. UNU-WIDER, 2011; Berardi and Marzo, 2015); and on political stability, violence and conflict (e.g. Stewart, 2010). In addition, when high income inequality is perpetuated across generations, it prevents equitable access

SSA faces a major problem in reducing the incidence of poverty because growth often occurs in sectors characterised by low absorption of unskilled labour, high earnings inequality and a high capital share in total income.

to assets, education and opportunities for low-income people and marginalized ethnic groups. Thus, in the absence of vigorous reforms, intergenerational mobility among excluded and marginalized groups is severely constrained and has thus become a touchstone for internal country conflict and tension. The persistence of rapid population growth and the fact that Africa, on average, is only now entering its demographic transition are also factors that could help explain, far more than in the past, the dynamics of income disparities in the region.

Third, the gradual spread of democracy in most parts of the region has raised hopes for increased redistribution and a broader provision of 'public goods' rather than of 'patronage goods' typical of previous nondemocratic and ethnically divided countries in the region (Gymah-Brempong, 2002).

Fourth, shifts in the international development debate have heightened the attention to inequality. This is most striking when comparing the MDG targets with the 2030 Agenda for Sustainable Development (also known as the Sustainable Development Goals, or SDGs), with multiple references to inclusion and equity, and explicit targets linked to income distribution. This has de facto opened the door to a closer scrutiny of policy on inequalitygrowth-poverty nexus. In particular, as shown inter alia by Bourguignon (2003), the growth elasticity of poverty reduction is closely related to the initial level of inequality and its change over time. As shown in Chapters 2, 3 and 14 of the main book, SSA faces a major problem in reducing the incidence of poverty because growth often occurs in sectors characterised by low absorption of unskilled labour, high earnings inequality and a high capital share in total income. Thus, equitable and inclusive growth is not only desirable in itself, but it also has a strong instrumental value since reducing inequality has been shown to have a positive effect on growth, poverty reduction and the achievement of many social objectives.

Fifth, the rapid expansion of databases on inequality measures such as Household Budget Surveys (HBSs), Living Standards Measurement Study Surveys (LSMSs), Demographic and Health Surveys (DHSs) and Multiple Indicator Cluster Surveys (MICSs) and the development of international databases on income inequality have made the analysis of its levels, trends and determinants more feasible than in the past. Importantly, however, the ongoing limited availability of inequality (and related socioeconomic) data in the region calls for major efforts to generate and compile data. In addition, recent analyses of health and education inequality in UNDP human development reports¹ wealth distribution (Davies and Shorrocks, 2005) and trends in top incomes² allow researchers to better understand the interaction between wealth, income, education and health

¹ See UNDP Human Development Reports since 2010 for the Multidimensional Poverty Index and the Inequality-adjusted Human Development Index.

The level and sources of inequality in SSA are highly heterogeneous due to historical factors, factor endowments and policy approaches.

inequality, and hence, the drivers of MDGs and SDGs achievement.

Finally, as documented in various chapters of the main book, the level and sources of inequality in SSA are highly heterogeneous due to historical factors, factor endowments and policy approaches. The inequality trends over 1991-2011 have also varied substantially (see below). One or two prototypical case studies cannot be relied upon to explain the diversity of factors and policies that underlie economic and social trends in the region. A comprehensive analysis of the levels, trends, sectoral and social factors explaining this phenomenon and, possibly, its impacts is required. This is the ambitious objective of this innovative book.

The main book is divided into five parts. Part 1 examines inequality trends and their interactions with poverty and growth, while Part 2 analyses challenges and issues in key sectors and their impact on

inequality. Country case studies focusing on drivers of income inequalities in countries such as Burkina Faso, Ethiopia, Ghana, Malawi and United Republic of Tanzania are examined in Part 3. Part 4 provides measurement and an econometric investigation of determinants



of inequality and Part 5 presents policy considerations and conclusions.

This is the overview of the book.

² See the World Wealth and Income Database, http://topincomes.g-mond.parisschoolofeconomics.eu

Meeting the objective to leave no one behind implies understanding and addressing the 'last mile' of exclusion through deeper knowledge of the forces that cause people to fall into and remain in poverty.

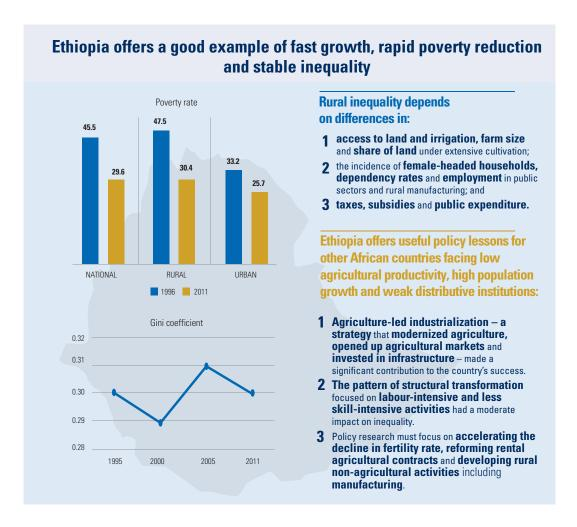
Inequality and progress towards achieving the Sustainable **Development Goals (SDGs) in sub-**Saharan Africa

The publication of this book is particularly timely, given that a more detailed and in-depth analysis of inequality and its trends in SSA is fundamentally important to achieving the SDGs over the next 15 years. Indeed, an improved understanding of the drivers and determinants of inequality in the region remains essential to reduce its current high levels, particularly by focusing on reaching the various indicators set out in SDG 10 on reducing inequalities. But, as argued above, high or rising inequality levels within an economy affect the achievement of other SDGs. In fact, the 2030 Agenda is integrated and indivisible. Thus, meeting the challenge of high or growing inequality is best understood not as being SDG-specific but, rather, as an overall accelerator of the aspirations of the 2030 Agenda.

It is beyond the scope of this book to establish a comprehensive case that addressing inequality can accelerate progress across the SDGs. Indeed, this is difficult to establish in both abstract and general terms and will need to be analysed in specific country contexts. Since the linkages between income and asset distribution and the SDGs are also dynamic, these relationships will have to be re-examined over time. But to illustrate the rationale, two examples are presented in this section.

The first relates to inequality and to meeting the objective of the 2030 Agenda to 'leave no one behind' and to give priority to reaching those further behind (the bottom 40 per cent of the population). This represents a marked and radical shift from the MDGs, whose objective was to halve the extreme poverty rate. Although many countries, both globally and individually, including in Africa, achieved this objective, millions were still left behind. The concept of 'poverty traps' contributed to an analytic perspective that was influential during the early stages of the MDGs. It was seen as especially relevant in Africa (Sachs et al., 2004). The policy implications derived from this perspective led to the recommendation for specific interventions in areas ranging from agricultural productivity to health and education, all of which mapped onto other MDGs and also help people to escape the poverty trap.

In a sense, the entire MDG era can be understood as having been framed, even if only implicitly, by this perspective. And the pursuit of the MDGs was in line with increased investments in health, education and other social sectors that enhanced well-being and reduced poverty. Meeting the objective to leave no one behind implies understanding and addressing the 'last mile' of exclusion through a deeper understanding of the forces that cause people to fall into and remain in poverty. More Reaching the 'last mile' of exclusion implies a focus on the deeply entrenched determinants of exclusion that are visible and reflected in persistent patterns of inequality in the distribution of assets and income.



sophisticated formulations of the 'poverty trap' are now dynamic and establish linkages with shocks, vulnerabilities and the ability of households to manage risk (Santos and Barrett, 2016).

But reaching the 'last mile' of exclusion also implies a focus on the deeply entrenched determinants of exclusion that are visible and reflected in persistent patterns of inequality in the distribution of assets and income. For instance, it is well documented that today's patterns of land allocation and

Inequality hinders social cohesion and trust. It can generate conditions that can trigger the outbreak or recurrence of conflict and violence.

land tenure systems in Africa still largely reflect land settlement patterns dating to colonial times, with large-holding farmers in East and Southern Africa continuing to exclude large segments of the population (Lipton, 2009; UNDP, 2012). Persistent and high inequality interacts, through political economy channels, with decisions that hinder both growth (Birdsall, 2006; Alesina and Rodrik, 1994; Perotti, 1996) and policies that seek to reach the 'last mile' of exclusion. For instance, Rajan and Zingales (2006) explain the persistence of poverty as a result of incumbent elites' opposition to reforms and education that benefit the poor. Even when the political economy is not as adverse, inequality can still interact with other characteristics of developing countries that perpetuate exclusion. For example, when capital markets are underdeveloped and imperfect, unequal income distribution limits access to credit, including for investments in human capital, and families remain in poverty (Banerjee and Newman, 1993; Galor and Zeira, 1993).

The second relates to the interactions between inequality, social cohesion and conflict. To the extent that violence and conflict induce income shocks that throw people into forced displacement or poverty, there is a direct link, as identified by Stewart (2010), caused by horizontal inequality. However, the 2030 Agenda incorporates aspirations for 'peaceful and inclusive societies', as captured in SDG 16. Recent work has expanded on the linkages between inequality and social cohesion, trust and social capital (see IMF, 2016) and, in turn,

Seven highlights about the conflict-inequality relationship in Africa

- Most countries with a poverty headcount of more than 60.0 per cent experienced intense conflicts.
- The influence or more decime leads to more peaceful societies. The influence of more democratic governance
- Ethnic and religious polarization plays a strong role in driving conflicts. For instance, a 1.0 per cent rise in the religious polarization index could increase conflicts by between 1.19 to 2.53 per cent.
- The measurement of conflicts matters in determining the impact of inequality. Conflict measured as death per capita reveals the impact; the cumulative conflict and conflict intensity do not.
- Contrary to expectation, vertical inequality does not drive conflicts in Africa, but inequality intensity does. Three of the most stable countries in Africa have Gini coefficients of more than 0.60 (Botswana, Sevchelles and South Africa).
- Multi-dimensional poverty drives the various measures of conflicts in Africa.
- Additional research on within-group income inequality and conflict triggers is needed.

on the relationship between social capital and well-being (see Hamilton, Helliwell and Woolcock, 2016). Microstudies that review interventions in post-conflict settings seeking to enhance social cohesion and trust also provide evidence. Randomized controlled trials of interventions, ranging from truth and

Measurement errors affecting the assessment of income inequality level and trends include differences in statistical assumptions and survey design, undeerestimation of capital incomes, undersampling of top income earners and ignoring income earned from abroad and distributive impact of social benefits.

reconciliation commissions to community-based development, show increased social cohesion in targeted settings (measured by the willingness to contribute to local public goods) (see Casey, Glennerster and Miguel, 2016; Blattman, Jamison and Sheridan, 2015). Thus, to the extent that inequality hinders social cohesion and trust, it can generate conditions that can trigger the outbreak or recurrence of conflict and violence, as observed in Chapter 10 of the main book.

Methodological approaches

This book provides a systematic exploration of changes in inequality that have taken place in the region over the 1990s and 2000s. Given the complexity of the issue, as well as incomplete data availability, the book adopts complementary analytical approaches, including country case studies, analyses of key sectors and policy areas, microeconometric decompositions of country inequality changes over time and econometric macro panel regressions. It also discusses income inequality in the region in broad terms and, hence, includes analyses of the inequality-inducing impact of non-economic factors, such as political, ethnic and inter-state conflicts (Chapter 10), on the region over the last 30 years. In addition, Chapter 11 deals with the impact of inequality on non-income dimensions of well-being, i.e., human development.

The book systematically explores changes in inequality in a number of countries - Malawi, Ethiopia, Burkina Faso, Ghana and Tanzania - that are characterised by different economic structures, political regimes and inequality trends. Comparing these key characteristics and the policies followed by countries exhibiting different inequality trends can help disentangle the region's recent divergence in patterns of inequality. The book also includes an analysis of how changes in key sectors and areas - agriculture, manufacturing, mining, social protection, fiscal policy, redistribution, human development, population growth and conflict - have affected inequality. The role of agriculture is examined in Chapter 4, the impact of resource-dependence is analysed in Chapter 6, the relationship between fiscal policies and income disparities is studied in Chapter 7 and the impact of a strong agriculture-led development in Ethiopia is the focus of Chapter 13. Several cross-cutting chapters examine the traditional causes of inequality in the region, the growth-inequalitypoverty interaction and an economy-wide econometric macro panel analysis of a long list of determinants responsible for the changes in inequality observed during the last 20 years. Given the weak informational base prevailing in the region, the book pays particular attention to statistical documentation of the inequality data and determinants of inequality over the last three decades. This is based on the Integrated Inequality Dataset (IID-SSA) and a database of macroeconomic indicators. These two databases were created explicitly to support the quantitative analyses included The book's primary objectives are to examine the trends, causes and consequences of inequalities in the region since the 1990s and to draw relevant lessons for policy actions that will help achieve the 2030 Agenda.

in the book. Given the book's emphasis on empirical analysis, Chapter 16 details the available inequality data and the construction of the above-mentioned IID-SSA dataset. Given methodological problems encountered in measuring inequality, this chapter also discusses the main measurement pitfalls affecting available data and suggests ways to improve the empirical basis of future analyses of inequality in the region.

In terms of the book's causal approach to the

analysis of the inequality changes, several chapters distinguish between the immediate causes of those levels and, in particular, changes over 1991-2011 and their underlying causes. These underlying causes are often the key determinants of the immediate causes, while in some cases they affect inequality directly. In SSA, the analysis of the immediate determinants first emphasises changes over time in 'between-sector' inequality (due to sectoral differences in factor intensity of production and intra-sectoral heterogeneities) and 'within-sector' inequality (focusing on the changing concentration of production factors such as land, human capital and physical capital within each sector). It then discusses the role



of demographic factors (population growth and dependency rates). These underlying causes of inequality, which are particularly useful for framing policy responses, generally include exogenous policy changes (including taxation and social expenditure), changes in the global economic environment (terms of trade, remittances and FDI) and technological and health shocks. Finally, they also include democracy and governance, which affect the efficiency and equity of public policy.

Inequality trends showed a clear cross-country bifurcation. On the one hand, 17 countries – nine predominantly agricultural economies from West Africa, as well as a few from Eastern Africa and other regions – experienced declining inequality. On the other hand, Southern and Central Africa and economies characterised by an important oil and mining sector show rising inequality.

Synopsis of the main findings

This book is the outcome of a comprehensive study of income inequality in SSA, conducted by the UNDP Regional Bureau for Africa (RBA) between 2015 and 2016. Its primary objectives are to examine the trends, causes and consequences of inequalities in the region since the 1990s and to draw relevant lessons for policy actions that will help achieve the 2030 Agenda for Sustainable Development in the region. The presentation of the findings is not sequential. Rather, Parts 2 and 4 are presented together and then followed by Parts 3 and 5. This provides a clearer understanding of the layout and the findings.

In Chapter 2, Cornia summarises the initial conditions of income inequality, i.e. the main drivers of inequality in SSA in the first two decades prior to 1990. In view of the high-persistence of inequality and its pathdependent nature, these initial conditions must be understood clearly to explain more recent evolutions in inequality. The baseline structural drivers of inequality discussed in the chapter include the highly dualistic economic structure, with a limited employment of the 'labour elite' in the government administration, multinational companies (MNCs) and the resource sector, while the majority earned much lower incomes in the informal or subsistence sectors. Drivers also include: a high concentration of physical and human capital, and in the settler economies of East and Southern Africa, high land concentration; the 'natural resource curse'; the urban bias of public policy; the limited redistributive role of the state; and ethnic and gender inequalities. As a second step, Chapter 2 reviews the changes that occurred between 1991 and 2011 in the distribution of household income. Except in two countries, this is proxied by the distribution of average household consumption per capita. To overcome the problems due to the scarcity and inconsistency of data on consumption inequality, the chapter illustrates the construction of the IID-SSA, which covers 29 African countries with at least four goodquality and well-spaced data points over the period 1991-2011. These countries account for 81.8 per cent of the region's population and a greater share of its GDP. This dataset was built explicitly to support the analysis of this book and draws on and compares the main existing global inequality databases, i.e. WIDER's WIIDv3, the World Bank POVCAL and International Income Distribution Database (I2D2) databases, Milanovic's All-Gini, and data from well-documented academic studies. Data from the SWIID were excluded deliberately when constructing IID-SSA, because the SWIID database includes more dataset points and four more countries, but these data are obtained by theoretical, opaque and arbitrary statistical imputations that risk, overall, generating an artificial picture of inequality in the region (Jenkins, 2014).

Analysis of the IID-SSA data trends shows that the average regional unweighted Gini of household consumption inequality per capita fell modestly over 1991-2011. Yet, this

Most low-inequality nations experienced a decline while highinequality economies experiences a rise or stagnation at a high level.

aggregate trend conceals more than it reveals as inequality trends showed a clear cross-country bifurcation. On the one hand, 17 countries (nine predominantly agricultural economies from West Africa, as well as a few from East Africa and other regions), which accounted for 40 per cent of the region's population, experienced declining inequality, particularly in the 2000s; on the other hand, Southern and Central Africa and economies characterised by an important oil and mining sector showed rising inequality, especially beginning around 2003. Overall, most low-inequality nations experienced a decline, while high-inequality

An overview of main changes in income inequality in SSA since the early 1990s **Falling Inequality Rising Inequality** 48 Traditional causes of 46 income inequality 44 42 40 35 38 36 1994 1995 1999 1999 2000 2000 2003 2004 2005 2005 2005 2005 **Non-traditional factors** affecting income inequality Falling inequality Rising inequality Inverted U-shaped (∩) U-shaped No data **U-shaped** Inverted U-shaped **Other factors**

An average regional underestimation of 2.0 - 3.0 Gini points results from ignoring income that accrues on assets held abroad.

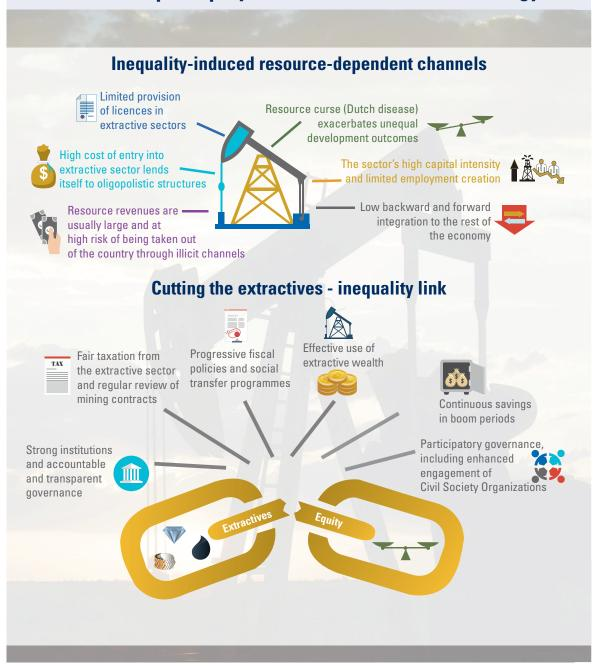
economies experienced a rise or stagnation at a high level. As a result, since 2000, while the average unweighted Gini for SSA declined, the standard deviation and coefficient of variation of the Gini distribution of the 29 IID-SSA countries rose. This suggests that the heterogeneity of inequality across countries, originally linked to land tenure and resource endowment, became more acute. Weighing the countries' Ginis for population size does not change this result.

While the IID-SSA includes the most carefully controlled and reliable Gini data selected on the basis of an explicit protocol among existing SSA inequality datasets, they still represent a lower bound estimate of the 'true Gini', just as in the case of the Gini from all other datasets. This is due to measurement problems that, although they cannot be solved immediately for the entire region, should be acknowledged when examining the data and deriving policy implications from them. Clear documentation of these measurement problems is even more critical when considering that policy formulation has become increasingly 'evidenced-based' over the last two decades. To document these kinds of problems, in Chapter 15, Cornia and Martorano consider the data problems encountered in measuring income and consumption inequality, and suggest possible corrections that will compute more accurate inequality figures. These problems, which are common to all developed and developing regions but are very acute in the region, concern, above all, the unit of observation; that is, average household income

or consumption per capita. This concept implicitly assumes an egalitarian distribution of income among all family members. This widely used assumption is misleading in all countries since household income and consumption are distributed unequally among members, penalizing primarily women, young children and the elderly, and favouring adult males. However, this bias is especially acute in SSA where, regardless of the provisions of legal systems, gender discrimination is acute and endemic (UNDP, 2016).

Other inequality measurement biases identified in Chapter 15 include differences across countries in survey design, definitions, level of disaggregation, income concept, timing and size of surveys, recall period and data processing conventions. These biases tend to reduce data comparability, which can be corrected by a subsequent harmonisation of surveys' micro data. Other problems involve the well-known under-sampling and under-reporting of top incomes. This bias can be addressed by combining HBS data with data derived from tax returns, which makes it possible to estimate the income share of the top 1.0 per cent or similar top percentiles. Three countries have adopted this approach and 14 others are pursuing it. This information will likely become widely available in a few years. Similar studies show that the true Gini is underestimated by 2.0 to 5.0 points, including in SSA. In addition, ignoring the income that accrues on assets held abroad (sometimes illegally acquired) by SSA nationals also contributes to the

Towards a pro-equity based extractive sector strategy



When growth occurs in sectors characterised by high asset concentration and high capitaland skilled-labour intensity, overall inequality rises. In contrast, inequality falls or remains stable when growth occurs in labour-intensive manufacturing, construction and agriculture (except where land concentration is very high).

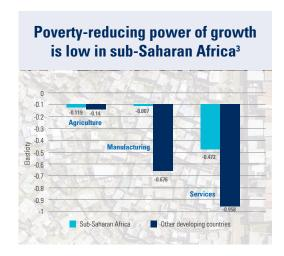
Gini underestimation. This phenomenon is particularly acute in countries with oil and mineral wealth. Chapter 15 estimates an average regional underestimation of 2.0-3.0 Gini points due to this phenomenon. This value is substantially higher in oil exporting countries. Another measurement bias concerns the unequalising impact of large increases in the Food Price Index relative to the Consumer Price Index (CPI), as occurred during the food crisis of the late 2000s and early 2010s. During years of high food prices, the real consumption of the poor (of which food represents 60.0-80.0 per cent) can increase the underestimate of the 'true Gini' by another 2.0-3.0 points. It is hoped that this review of Gini measurement biases will alert scholars engaged in the analysis of inequality in specific countries in the future.

Awareness of these measurement biases and the need to substantially improve them in future data generation and analysis informs the structure of Chapter 2. This chapter presents a theoretical framework by which a country's total Gini can be decomposed into 'between-sector inequality' and 'within-sector inequality', i.e. the consumption per capita differences existing between and within agriculture, oil and mining, construction, utilities, manufacturing, financial and insurance services, hotel and restaurants, commerce and public administration. Changes in the dynamics of the main sectors (e.g. agriculture, manufacturing and oil and mining, which are discussed in detail in Chapters 4 to 6), the overall structure of the economy and each sector's income/consumption concentration

do affect overall inequality, which is also affected by changes in demographic trends and labour participation, as discussed later. Chapter 2 then presents a series of theoretical conjectures inspired by the general literature and, specifically, on inequality in SSA, as well as by quantitative evidence of the causes of inequality. These conjectures concern the growth rate of GDP per capita and the growth pattern (i.e. the value added shares of agriculture, manufacturing and 'other services') that captures 'between-sector' inequality and the sectoral distribution of factor endowment in urban and rural areas (that measure 'within-sector' inequality).

Chapter 2 argues that, given SSA's structural heterogeneity, the growth rate is less significant than the growth pattern (i.e. its composition). When growth occurs in sectors characterised by high asset concentration and high capitaland skilled-labour intensity, such as mining, finance, insurance, real estate (FIRE) and the public sector, overall inequality rises. In contrast, inequality falls or remains stable when growth occurs in labour-intensive manufacturing, construction and agriculture (except where land concentration is very high). In this regard, it must be noted that between 1990-2011, in nine countries already dominated in 1990 by agriculture, its share rose further, reflecting either an increase in land yields, rising prices for cash crops, or a 'retreat to subsistence'. In another ten countries, the unequalising mining sector surged quickly and in nine, an 'informal tertiarization' occurred, with most of the value added and jobs created

While remittances and rising world agricultural prices appear to have been equalising, rising FDI in extractive industries and surging terms of trade in resource-rich countries turned out – unsurprisingly – to be disequalising.



in sub-sectors exhibiting high informality, low value-added per capita and high inequality.

As in other regions, improved distribution of human capital (particularly secondary education) was found to affect inequality, thus encouraging state authorities to increase its supply to build a fairer society. The picture is less encouraging with respect to land concentration. While no complete time series are available, the literature suggests that it did not decline and may have worsened. Changes in global economic conditions had a mixed effect on inequality. While remittances and rising world agricultural prices appear to have been equalising, rising foreign direct investment (FDI) in extractive industries and surging terms of trade in resource-rich countries turned out, unsurprisingly, to be disequalising. Official development assistance (ODA) changes were statistically insignificant, although this point is controversial and deserves more detailed investigation. However, foreign debt cancellation in countries eligible for Heavily Indebted Poor Countries (HIPC) Initiative reduced Gini perceptibly by increasing the fiscal space. Also, domestic policy changes had a mixed effect. The rise of direct taxation in the total revenues observed in several countries reduced inequality, as did increases in well-targeted social expenditure in South Africa, Ethiopia and a few other nations. Considerable gains can be obtained if these programmes are expanded. Among the macropolicies, trade liberalization appears to have raised inequality by reducing the value added share of fairly egalitarian manufacturing, while greater macroeconomic stability, reduced inflation (CPI) and a competitive real exchange rate were found to reduce income polarisation, although the situation in these areas requires continuous management. The impact of the food crisis on inequality that began in the late 2000s could not be assessed because of a lack of systematic Food Price Index data.

The exogenous shocks that affected the region during the period under investigation generated contrasting effects. After its sharp and unequalising increase in the 1990s, the modest recent decline in HIV/AIDS incidence reduced inequality, if modestly, and suggests that an accelerating decline in the incidence of HIV, malaria and tuberculosis will reduce it appreciably in the years ahead. Technological shocks (i.e. the diffusion of simple and highly divisible technologies) were not significant in the regression analysis since the impact

³ Source: World Bank (2014)

A notable feature of inequality on the continent is the presence of seven economies exhibiting extremely high levels of inequality, the 'African outliers', which also drive this inequality differential with the rest of the developing world.

on inequality is likely to be concave because these new technologies may be acquired initially only by the middle class. The decline in the number of conflicts affected growth and inequality favourably, as war-induced human losses, destruction of infrastructure and forced displacement ended, while black markets faded away, production and employment bounced back and state and international agencies started providing basic services again. By contrast, the econometric estimates of Chapter 16 do not find a significant distributive effect of democratisation, although this may depend on the specific 'democratisation indices' used in the regression model and, even more likely, on the complexity of capturing the effect of democratisation in multi-ethnic societies.

After discussing inequality trends, measurement problems and an econometric analysis of inequality determinants, in Chapter 3, Bhorat and Naidoo present a detailed discussion of the crucial interaction between growth, poverty and inequality in Africa. The descriptive statistics highlight the difficulty of drawing simple generalizations about the nature and pattern of inequality across Africa because both levels and changes over time vary significantly. However, a few key observations do emerge. First, on average, Africa has higher than average and median inequality than the rest of the developing region. Second, a notable feature of inequality on the continent is the presence of seven economies exhibiting extremely high levels of inequality, the 'African outliers'4, which also drive this inequality differential with the rest of the developing world. Third, based on the available data, average levels of inequality have declined in Africa over time, driven mostly by the economies that are not classified as highly unequal. In addition, when estimating the relationship between growth and inequality in Africa, a stronger relationship appears between economic growth and inequality for countries with initially high levels of inequality, thus confirming the cross-country evidence outside of Africa.

Part 2 then examines in detail the changes that have occurred over the last two decades in the key economic sectors that were shown in Part 1 to have affected changes in income inequality over the last two decades. In Chapter 4, Odusola examines how agriculture affects rural poverty and inequality in SSA. He posits that agriculture plays a multidimensional role in the development process, which includes eliciting economic growth, providing foreign exchange earnings, generating employment opportunities, ensuring food security, contributing to value chains, reducing poverty, lowering income disparities and delivering environmental services, among others. Its neglect has hindered agriculture from performing these roles. For instance, in Africa, rural poverty affects more than 60 per cent of the population in 17 countries and between 50.0 and 60.0 per cent in 14 countries. It is particularly alarming in Zimbabwe and

⁴ These outliers are South Africa, Namibia, Botswana, Central African Republic, Comoros, Zambia and Lesotho.

Towards agriculture-induced accelerated reduction in rural poverty and income inequality in sub-Saharan Africa **Drivers of poor agricultural performance in Africa** Underinvestment and Adverse resource undercapitalization endowments Poor policies and Adverse trade regimes institutional failures Impacts of increasing agricultural productivity 1%∆ Agriculture value added per worker +.39 .34 .56 .41 .56 **Emerging lessons** Control corruption in Increase government Improve market access Adopt farming agricultural sector investment in in OECD countries technologies management agriculture Increase access to land, Increase predictability Involve farmers in Address tariff and TARIFF especially for women the planning and non-tariff barriers to and credibility of implementation of agricultural policies, agricultural and Improve access to agricultural policies processes and rules agribusiness products affordable and modern and programmes

farming inputs

Enhanced productivity in the agricultural sector is an important factor in labour reallocation to other sectors of the economy.

Madagascar, where it affects over 80 per cent. Yet, agriculture accounts for 66.0 per cent of total employment in SSA (excluding South Africa). Although agriculture's share of GDP has decreased by about 6.4 percentage points, from 23.9 per cent in 1981 to 17.5 per cent in 2015, the structural transformation envisioned has yet to occur. During this period, the value added share of the manufacturing sector, which was to benefit from the decline in agriculture, also fell by 4.31 percentage points. Indeed, SSA is bypassing structural economic transformation, given the extent of informality in the services sector in the region. Agricultural growth in Africa has improved over the past two decades. However, this growth is not due to agricultural productivity associated with innovation and technological change, but rather, to land expansion and implementation of the fallowing system. Agricultural productivity per worker in SSA is the lowest across regions, with an annual average (2005-2015) of US\$1,109.30 compared to Organisation for Economic Co-operation and Development (OECD) members (\$19,540.80), Latin America and the Caribbean (\$11,820.80) and the Middle East and North Africa (\$5,394.90). Countries that succeeded in maintaining productivity per worker at \$3,000.00 or more per year also reduced their share of agricultural value added in GDP to less than 20 per cent and vice versa, with few exceptions.

At the bivariate level, agricultural productivity per worker tends to push labour out of the sector. Enhanced productivity in the agricultural sector is an important factor in labour reallocation to other sectors of the economy. In fact, a 1.0 per cent increase in the share of agriculture in total employment increases rural poverty by 0.14 per cent. This explains why the sector tends to employ a high proportion of poor people on the continent. In addition, a 1.0 per cent shift in labour from agriculture to other sectors leads to a 0.282 per cent reduction in the rural poverty gap. In addition, secondary education is a potent factor in reducing poverty and shifting labour away from the agricultural sector. Total factor productivity plays a similar role to education in reducing poverty. However, it has a positive relationship with inequality and explains about 13.0 per cent of the variation in income inequality. For instance, four of the seven countries with a total factor productivity index of greater than 0.40 (Seychelles, South Africa, Botswana and Namibia) had a Gini coefficient of more than 0.55. Poor agricultural performance is due to a number of factors, including low fertilizer usage, limited access to irrigational facilities, lack of accelerated access to improved seedlings, poor postharvest management and under-investment in agriculture. For instance, in 2003, African governments adopted the Comprehensive Africa Agriculture Development Programme (CAADP), agreeing to allocate 10 per cent of their national expenditure to agriculture. However, a decade after this declaration (2013), only seven governments had consistently kept pace with the target.

African countries have not undergone manufacturing-led, growth-inducing structural transformation. Nevertheless, the analysis demonstrates heterogeneity in the African experience, with some African countries exhibiting growth in their manufacturing sectors.

What accelerates African manufacturing performance? Improved Improved multifactor infrastructure 1 productivity facilities, e.g. electricity Higher technology adaptation and diffusion Economic and export diversification Quality Increased education access to and skilled Strong credit labour force institutions (e.g. regulatory frameworks, enforcing contracts and patent laws)

In Chapter 5, Bhorat, Rooney and Steenkamp investigate, in turn, the constraints facing the manufacturing sector in SSA, within the context of the decline of the share of manufacturing in value added mentioned in Part 1. Their chapter describes the economic complexity and product space analytical frameworks. Essentially, the analytical approach describes development and structural transformation at the country level as a process of accumulating productive capabilities that allow countries to produce increasingly complex products. Countries with more productive capabilities produce more complex products. Countries producing manufactured products - i.e., that are wellpositioned within the product space and with a high opportunity value index - tend to be more complex. Their productive structures allow for easier diversification into other manufactured products. The analysis shows that, in general, African countries have not undergone manufacturing-led, growth-inducing structuraltransformation. Nevertheless. the analysis demonstrates heterogeneity in the African experience,

with some African countries exhibiting growth in their manufacturing sectors. The analysis indicates that the process of structural transformation is path-dependent; i.e. a country's current productive capabilities embodied in its export structure influence the extent to which it can shift production toward increased manufacturing activity.

In Chapter 6, Bhorat, Chelwa, Naidoo and Stanwix consider the notion that natural resource wealth is associated with high levels of in-country inequality. They examine recent

Inequality is a by-product of regressive taxes, unresponsive wage structures and inadequate investment in education, health and social protection for vulnerable and marginalized groups.

economic progress in Africa, specifically focused on extractive industries and inequality, with a view to exploring how countries that depend heavily on natural resource extraction may face risks of rising inequality. This is achieved by drawing on cross-country data and specific country case studies. The data suggest that, on aggregate, there is no clear link between resource dependence and inequality, using the standard, broad proxies. However, specific features of resource-dependent growth, as the chapter notes, do present obvious inequality risks. These are explored in more detail after reviewing the literature in this area. The chapter concludes that there are reasons to be concerned about the growth path and set of risks that dependence on extractives can engender.

In Chapter 7, Odusola analyses the extent to which fiscal policy and an enlarged redistributive programme may contribute to reducing inequality in the years ahead. The global inequality crisis - in which the richest one per cent of the world's population has more wealth than the rest of the world combined – calls into question the efficacy of fiscal policies, especially taxes and spending choices, in promoting economic efficiency and reducing income disparities simultaneously. This chapter argues that inequality is a by-product of regressive taxes, unresponsive wage structures and inadequate investment in education, health and social protection for vulnerable and marginalized groups. Some of the key findings are as follows:

- Africa remains one of the most unequal regions globally, with ten of the world's 19 most unequal countries in the region. Africa's high level of inequality poses a serious challenge to realizing the overarching goal of 'leaving no one behind' by 2030.
- Although levels of tax revenue as a share of GDP have been increasing over time, from 14.4 per cent in 1991-1995 to 16.4 per cent in 2006-2010, they remain low in Africa relative to those in developed and West Asian countries. This affects the amount of public resources available for redistributive programmes, such as social protection.
- Using data fom the Standardized World Income Inequality Database (SWIID), many countries experienced erosion of the distributional impact of their fiscal policies. For instance, of the 47 countries where data are available, 29 countries recorded declines in the distributional effectiveness of their fiscal policy.
- Taxes are generally regressive in Africa; the positive relationship between tax variable and the Gini coefficient is statistically significant.
- All countries with a revenue-to-GDP ratio of 20 per cent and above (except Algeria, Morocco and Seychelles) have income inequality (market and net Gini coefficients) greater than 0.5.

Social protection is expanding in Africa, but coverage is too low to significantly reduce inequality

WHAT ARE THE ECONOMIC. **SOCIAL AND POLITICAL FACTORS DRIVING SOCIAL PROTECTION IN AFRICA?**

A high GDP growth rate does

not necessarily translate into increased social protection spending

Democratically governed countries are more likely to invest a larger share of their GDP in public social expenditure

Middle Income Countries tend to Spend **more** than **Low Income** Countries on SOCIA protection

Non-resource dependent countries spend more on social protection

than resourcedependent countries

SOCIAL PROTECTION **INDEX FOR AFRICA**

South Africa 0.80 Mauritius Botswana Liberia **Tanzania** Lesotho **Swaziland** Mauritania Cabo Verde Mozambique •

WHAT DRIVES THE INEQUALITY-REDUCING POWER OF SOCIAL PROTECTION IN AFRICA?

Better targeting of social protection

to the poorest quintiles

Volume transfer to the targeted population

An increase in the value of transfer to the poorest quintiles rather than improvement in coverage rates

A combined increase in the coverage of the poorest quintile and an increase in the unit value of transfers lead to a significant reduction in inequality

Africa's population is expected to nearly quadruple by 2100, from about 1.19 billion in 2015 to 4.39 billion. It will therefore account for 39.12 per cent of the world's population by 2100, against 16.14 per cent in 2015.

- The implementation of subsidies and transfers is equalising and its relationship with income inequalities is statistically established at 1.0 per cent level of significance.
- GDP growth also appears to be an equaliser. A one per cent rise in economic growth reduces inequality by 0.45 per cent with higher impact from manufacturing and agriculture than services.
- The widening salary and wage compression ratio is an important driver of inequality across the continent. Promoting progressive taxation and enhancing the efficiency of social protection and distributional effectiveness of fiscal policies are vital to address income disparities in Africa.

Chapter 8 by Bhorat, Cassim, Ewinyu and Steenkamp complements the analysis of the previous chapter. It examines in detail the extent to which the current expansion of social assistance and, to a lesser degree, social insurance programmes that have generated large redistributive effects in the OECD and the Latin America countries can be expanded in economies with a large, difficult to reach, subsistence agricultural sector. The chapter shows that high GDP growth rates in Africa have not translated into increased social protection expenditure. The chapter empirically establishes a positive correlation between social protection expenditure and the

presence of a democratic regime, suggesting that democratic governments may be more likely to increase their social protection expenditure outlays. Second, in terms of income, upper middle -income countries (MICs) in Africa spend the most on social protection relative to lower MICs and low income countries (LICs).

Finally, the authors conclude that nonresource -dependent countries spend more on social protection expenditure than resource-dependent countries. While the chapter concludes that the link between social protection expenditure and inequality reduction is unclear, a positive correlation can be observed between social protection and labour (SPL) coverage and inequality reduction. Additionally, the chapter estimates a social protection index for SSA by assimilating a variety of heterogeneous sub-indicators, aggregating social protection into a single measure. Greater gains can be observed in terms of inequality reduction for SSA countries compared to non-SSA countries. Hence, this index suggests that a broad array of SPL programmes is beneficial, as it has an overall inequality-reducing effect. Finally, an econometric analysis is undertaken that reiterates earlier findings regarding the importance of targeted coverage of the poor. In general, increased coverage of the poorest quintile of the population, together with an increase in the unit value of transfers, has been shown to be significantly and positively correlated with reduced inequality.

Most countries that recorded a fertility rate of 6.0 children per woman are associated with a low Gini of less than 0.44. However, most countries classified as advanced in demographic transition in SSA have Ginis of more than 0.60.

The last three chapters of Part 2 discuss the problems that are highly specific to the SSA region and that have an impact on inequality i.e. the impact of unabated rapid population growth, the impact of a declining but still high number of ethnic conflicts and the role of human development in explaining the dynamics of income inequality in SSA.

Chapter 9 by Odusola, Mugisha, Workie and Reeves examines the relationship between population growth and inequality. Africa's population is expected to nearly quadruple by 2100, from about 1.19 billion in 2015 to 4.39 billion. It will therefore account for 39.12 per cent of the world's population by 2100, against 16.14 per cent in 2015. While most parts of the world have experienced a fertility transition, Africa has not. Between 2000 and 2014, its average fertility rate was 5.4, compared to 1.6 in Europe and Central Asia, and 1.7 in East Asia and Pacific. Even if fertility is at the replacement level, at an average of 2.0 children per woman, the population will continue to grow, due to the rising number of young people.

The combination of high population growth in the context of high income inequality and, to some extent, the declining trend in inequality, calls for a thorough analysis of the linkage between population and income inequality. De la Croix and Doepke (2002) argue that poor families tend to have many children and are more inclined to invest very little in their children's education. The fertility rate through human capital accumulation is one of the

transmission mechanisms linking inequality with growth. The 'hump-shape' inequalitypopulation growth nexus lends credence to the relationship between inequality, population and economic growth. However, using a life cycle theory, Deaton and Paxson (1997) argue that decreases in population growth rates redistribute the population towards older, more unequal cohorts and can increase national inequality. In an unconventional manner, Campante and Do (2006) argue that populous countries tend to be less unequal. From both measures of inequality (Gini and the share of income held by the bottom 40 per cent), countries with higher fertility rates tend to have lower levels of inequality. For instance, all countries where data are available and that recorded a fertility rate of 6.0 children per woman (Niger, Mali, Burundi, United Republic of Tanzania, Republic of the Congo, Chad and Nigeria) are associated with a low Gini of less than 0.44. However, most countries classified as advanced in demographic transition in SSA (e.g. Botswana, South Africa, Namibia and Seychelles) have Ginis of more than 0.6, while only Cabo Verde and Mauritius recorded Ginis equivalent to those of high-fertility countries. The correlation between poverty rate and population variables is positive.

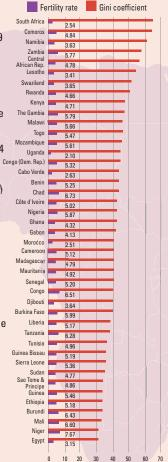
The relationship between inequalities and conflict in Africa is the focus of Chapter 10, authored by Odusola, Bandara, Dhliwayo and Diarra. Inequalities and poverty are important drivers of social exclusion, while conflict, social unrest and instability are its manifestation. Inequality and conflict create a vicious cycle Population in multidimensional poverty, intensity of multidimensional poverty and population in severe multi-dimensional deprivation tend to drive the various measures of conflicts.

Understanding the link between population and equity

Facts on African population growth and structure

- 1 Africa's population will quadruple from about 1.19 billion in 2015 to 4.39 billion in 2100, accounting for 39.12 per cent of the global population
- 2 Africa will account for 82.8 per cent of the world's net population change between 2015 and 2100
- 3 The youngest population group (0-14 years) is projected to double, the working age (15-64 years) to triple and the elderly (65 years and above) to quadruple by 2050
- 4 Africa's share of the global working population will rise from 12.6 per cent in 2010 to 41.2 per cent in 2100
- 5 Africa is the most youthful region, with a median age of 19.4 years, compared with 29.6 globally
- 6 Between 2010 and 2014, the average fertility rate in Africa stood at 5.4, compared to 1.6 in Europe and Central Asia and 1.7 in Eastern Europe and the Pacific
- 7 Of the five subregions in the continent, only Southern Africa has started to experience early demographic transition

Most countries with high fertility rate have low Gini Coefficient

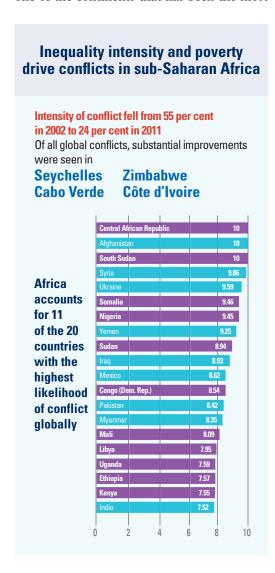


How to harness population growth for enhanced equity

- Invest heavily in child and youth development through appropriate education and health policies and programmes
- Keep more girls in school and take concrete actions to drastically reduce infant mortality
 rates.
- 3 Expand the skill content of African educational systems to promote employability of the working population
- 4 Increase overall productivity to leverage demographic dividends in Africa
- 5 Implement progressive taxes and transfers through marginal tax rates and well-targeted social protection that favour the bottom 40 per cent
- 6 Promote labour-intensive manufacturing, labour market flexibility, entrepreneurship growth and infrastructural development to create more jobs
- 7 Ensure that growth concentrates where the bottom 40 percentiles make their livelihoods to promote inclusive growth

Countries with a poverty headcount of over 60 per cent are also experiencing serious or intense conflicts.

that tends to perpetuate itself and further propagates underdevelopment. The risk of conflict is higher in poor and unequal countries than in rich and less unequal ones. Africa is one of the continents that has been the most



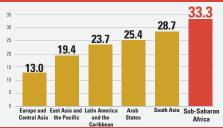
prone to conflicts over the past decades, but the intensity of conflict is falling. SSA accounted for 55 per cent of the world's conflicts in 2002, but this figure declined to 24 per cent in 2011. Still, 11 of the top 20 countries with the highest likelihood of conflicts are in Africa. Inequality intensity, depicted by the income share of the lowest 10 per cent in the highest 10 per cent of the population, tends to be related positively to the various indicators of conflicts, especially group grievances. Population in multidimensional poverty, intensity of multidimensional poverty and population in severe multidimensional deprivation also tend to drive the various measures of conflicts. Most countries with a poverty headcount of over 60 per cent are also experiencing serious or intense conflicts, such as Burundi, Central African Republic, Democratic Republic of the Congo and Nigeria. Gini has a significant but negative effect on conflict, as measured by death per capita, but is insignificant for the log of deaths. Democracy also indicates a significant negative effect on conflict. GDP per capita now has a significant but negative effect on conflict when deaths per capita is used as the dependent variable, but not when deaths is used. This finding confirms the conclusion from Odusola (2015) that all countries whose lowest quintile's share of their national incomes during the 1980s-2000s was below 4.00 per cent are particularly from nonconflict -prone countries in Southern Africa (Botswana, South Africa, Lesotho, Namibia, Seychelles and Zambia).

Overlapping inequalities – in health, education, work, political participation and security – perpetuate exclusion.

Emerging facts on inequality and human development in Africa

- SSA experienced more rapid growth in the Human Development Index between 2000 and 2010, rising at an annual average of 1.68 per cent. However, progress is uneven across countries and groups.
- Between 2010 and 2014, more than 90 per cent of SSA countries reduced health inequality: close to 50 percent reduced education inequality; and less than 40 per cent reduced income inequality.
- The perpetuation of inequalities in income, health and education outcomes is linked to complex mixes of discriminatory social norms (especially for women) and a skewed distribution of service provisions.

The loss of human potential due to inequality is higher in sub-Saharan Africa than in all other regions



Gender inequality and human development are inversely related

Countries with a lower level of gender inequality

(e.g. Mauritius, Algeria and South Africa) tend to have higher levels of human development, while those with higher levels of gender inequality

(e.g. Central African Republic, Chad and Niger) have lower levels of human development.

- Tackling the root causes
 of gender inequality is a
 way to improving the lives
 of both women and men.
- Investing in youth development, gender equality and women's empowerment and building economic, social, political and environmental resilience are key to accelerating human development.

In SSA, loss of human potential due to inequality is 33 per cent. In South Asia and the Arab States, it is between 25.0 and 29.0 per cent.

Chapter 11 by Mukherjee, Lusigi, Kamwendo and Bonini reviews the two-way relationship between human development and inequality. As discussed in Part 1, improvements in health and education among the poor are not only desirable per se, but have also been shown in many cases to help reduce income and consumption inequality. Conversely, a rise in income/consumption inequality makes human development more problematic, as the low-income segments of the population cannot bear the private costs of accessing the health care and education systems, and obtain access to decent water, sanitation and housing. SSA has witnessed more rapid growth in the Human Development Index (HDI) than any other region since 2000 - with a growth rate of 1.68 per cent from 2000 to 2010, and 0.94 per cent from 2010 to 2014. The rate of progress in some countries has been particularly remarkable, as in Rwanda, Ethiopia and Mozambique. This implies that people are living longer, healthier and more creative lives, are more knowledgeable, and have access to the resources needed to support a decent standard of living. However, significant differences exist in the human development of women and men. Health and education deprivation is higher in rural than in urban areas, and inequalities also exist in access to information and technology. At the same time, progress has been uneven between countries and various socioeconomic groups and serious human deprivation still remains.

Income inequality can reinforce inequalities in health and education as well as in work,

political participation and security. These overlapping inequalities perpetuate exclusion and deprivation throughout the course of life and across generations. In SSA, loss of human potential due to inequality is 33 per cent. In South Asia and the Arab States, it is over 25.0 per cent. In four countries (Central African Republic, Comoros, Namibia and Sierra Leone) the Inequality-adjusted HDI (IHDI) is more than 40 per cent lower than the HDI; in 35 other countries, it is 30.0-40.0 per cent lower. Inequalities in education are highest, at 27.0 per cent, followed by income at 24.0 per cent and health at 17.0 per cent. The underlying drivers of inequality in human capabilities include: unequal participation in political and economic life; unequal access to economic, financial and natural resources; lack of human security and rights; and inequitable outcomes and opportunities for women and men. There is a negative relationship between human development and gender inequality in Africa. Countries with overall low levels of gender inequality (e.g. Libya, Tunisia and Mauritius) tend to have higher levels of human development, while those with high levels of gender inequality (e.g. Niger, Chad, Central African Republic, Mali and the Democratic Republic of the Congo) tend to have lower levels of human development.

Part 3 presents the results of country cases on the evolution of inequality over 1991-2011 (or similar periods). In Chapter 12, Cornia and Martorano analyse the evolution of inequality and its determinants in the highly dualistic agrarian economy of Malawi through a series

In Malawi, between the 1990s and 2000s, inequality declined as a result of, inter alia, the adoption of the Starter Pack programme, which provided all smallholders, including the poorest, a pack of highly subsidized seeds and fertilizers.

Facts about inequality in Malawi The shift from low-inequality agriculture to high-inequality The Starter Pack Programme sectors such as services, for small-scale farmers, a decline Inequality is path dependent in HIV/AIDS incidence and the commerce, transport and and characterized by **dualism** stabilization of international construction and urban migration between small subsistence terms of trade helped reduce worsened income inequality farms and large estates inequality (1993-2005). since 2005. Gini 50 45 40 35 Weak economic policies **Addressing inequality calls** The shift from **crop production** to livestock production and such as low manufacturing for a transition to a modern, informal non-farm activities transformation, poor input-intensive and environmentally economic governance, low in urban and peri-urban areas spending on secondary sustainable agriculture and contributed to a rise in the education and unaffordable a decline in population overall Gini. fertilizers for the poor growth. contributed to a rise in Gini.

In Ethiopia, the risk of rural poverty is influenced by: the employment of the household head in public administration; commerce and rural manufacturing; the low dependency rate; the ownership of land and livestock; and primary and secondary education of the household head.

of decompositions of the change over time in the Gini of total household consumption per capita by main production sectors (agriculture, manufacturing and others), as well as the new dataset from the Food and Agriculture Organization of the United Nations (FAO) and the World Bank. They also use data from various national and international sources, including the Food and Agricultural Organization of the United Nations (FAO) and the World Bank databases. Inequality rose between 1968 and the late 1980s, due to the agricultural export-led development model adopted by the Banda regime, which privileged the estate sector and medium-sized farms and thus created a 'dualism within the dualism' that exacerbated the inequality inherited from the colonial era. In contrast, between the early 1990s and the mid-2000s, inequality declined as a result of, inter alia, the adoption of the Starter Pack Programme, which provided all smallholders, including the poorest, a pack of highly subsidized seeds and fertilizers. This programme was eventually replaced by a less well-targeted one, while inequality rose between 2004 and 2011. By applying a micro-decomposition of the overall change in the Gini coefficient, the chapter shows that a key driver of the recent inequality rise has been the suboptimal structural transition of the economy from low-inequality crop agriculture to high-inequality sectors, such as livestock production, commerce, transport and formal services located in both urban and rural areas. The inequality increase was also due to the decline of the value added share of labourintensive manufacturing in total output that was induced *inter alia* by trade liberalization and the related decline in the average tariff rate.

Cornia and Martorano discuss the evolution of inequality in Ethiopia over 1991-2011 in Chapter 13. Between 1996 and 2011, Ethiopia recorded rapid GDP growth, a six per cent surge in agricultural production, low stable inequality and falling poverty. A key ingredient of Ethiopia's success was the 1995 adoption of an agricultural development-led industrialisation that defines increasing land yields as a precondition for successful industrialisation, urbanization and development and, given the country's egalitarian land distribution, favourable distributive effects. The Government promoted a market-led, state-assisted and regionally decentralised agricultural-led model of development that modernised rural institutions, enhanced the diffusion of inputs, promoted crop diversification, adopted progressive tax and expenditure policies, and launched the rural Productive Safety Net Programme. This reduced rural poverty by two percentage points while urban public works and housing construction programmes created 1.1 million jobs. Despite these gains, during the last two decades, the production structure evolved slowly, while the people exiting agriculture found work mainly in non-tradeable, skill-intensive services or in the unequal informal sector. Until 2011, employment in manufacturing increased slowly, although there are indications that it increased over 2012-2014 due to a rise in FDI

The dichotomy between rural and urban economies, as well as across regions, and in the distribution of socioeconomic and physical facilities (e.g. electricity, water, and sanitation, health centres and schools) drive disparity in Burkina Faso, Ghana and Tanzania.

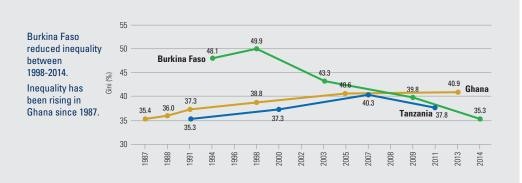
in this sector. As a result, the urban Gini rose by ten points between 1995-2005. The results of the micro-decompositions of the Gini changes suggest that over 2005-2011, public investments in education gradually raised the supply of qualified workers and reduced the skill premium that, together with the launch of large urban public work programmes, helped reduce inequality by six points.

In contrast, the rural Gini fluctuated around 0.26-0.28 for the entire period. The country faces a crucial dilemma, however, as farm size is already too small to support a family and new entrants in the labour force. Despite a two-point drop in TFR over the last 20 years, a slowly declining population growth rate remains a challenge. It calls for implementing additional measures to reduce fertility as migration to cities and abroad will not alleviate the land shortage problem. The microeconomic decompositions carried out in Chapter 13 show that the risk of rural poverty is influenced by: the employment of the household head in public administration; commerce and rural manufacturing; the low dependency rate; the ownership of land and livestock; and primary and secondary education of the household head. Considerable progress is still needed in all of these areas. Despite the important limitations illustrated above, the Ethiopian development experience over 1995-2011 is an example of how quickly growth can occur in a poor country with low and stable inequality and rapidly falling poverty.

Chapter 14, by Odusola, Lal, Dhliwayo, Sabo and Neuhaus, examines a comparative analysis of the drivers of income inequality in Burkina Faso, Ghana and Tanzania. Each of the three countries offers a unique inequality trend: rising inequality (Ghana); falling inequality (Burkina Faso); and inverted U-shaped (1) inequality (Tanzania). Comparing the experience of countries across inequality categories offers opportunities to capture peculiarities and contexts pertaining to these groups. The three countries have reduced poverty considerably relative to other SSA countries, but only Ghana was able to meet the MDG target of halving poverty by 2015 (based on the international poverty line of US\$1.90 per day). Ghana was able to reduce its national poverty rate by 57.2 per cent between 1992 and 2012, three years ahead of the deadline. This was followed by Burkina Faso (47.4 per cent, 1994-2014) and Tanzania (33.8 per cent, 1991-2011). By SSA standards, the three countries performed well in reducing poverty. Burkina Faso remains one of the very few African countries that succeeded in reducing income inequality for approximately two consecutive decades; in 2007, in Tanzania, it began falling whereas since 1987, in Ghana, it has risen. The income of the bottom 40 per cent as a share of that of the top 10.0 per cent of the population is also highest in Burkina Faso, followed by Tanzania and Ghana.

The dichotomy between rural and urban economies, as well as across regions, and

Country context matters in promoting equity. Hence, drivers of inequality are heterogeneous in Burkina Faso, Ghana and Tanzania



Drivers of inequality in the three countries

- Low job-creating capacity of growth and low worker productivity
- Regressive fiscal policies that place a greater tax burden on the poor quintiles
- 3 Gender inequalities, high demographic pressures (e.g. high fertility rates), educational disparities and low skill gaps
- 4 Wage disparities within and across sectors
- 5 Low agricultural productivity
- 6 Unequal access to health, education and related services
- Low coverage and funding of social protection
- 8 Rising inflation rates

Emerging lessons from the three countries

- Promote quality and inclusive growth job-rich growth
- **Boost agricultural productivity**
- 3 Add value to primary commodities
- Address regional disparities in distribution of infrastructural facilitie
- Promote equal access to education and health services
- Adopt and implement comprehensive strategies to address gender-based inequalities
- Institutionalize progressive fiscal system and scaling up well-targeted social protection
- Increase the productivity of remittances and ODA
- Protect assets of the poor from being debased by inflation

Increased agricultural productivity plays a critical role in reducing inequality and demographic transitions seem to be associated with higher inequality in Burkina Faso, Ghana and Tanzania.

Making fiscal policies pro-equity in Africa

- Enhancing progressive taxation by increasing marginal tax rates and focusing more attention on personal and corporate taxes
- Diversifying government revenues away from the extractive sector to personal and corporate taxes

- Enhancing quid pro quo in tax management to boost revenues and promote predictability
- Improving the design and operational effectiveness of subsidies and transfers through better targeting
- Investing in skill acquisition programmes for unskilled; promoting quality education and higher transition rates from primary to secondary education
- Targeting public spending on poor families, the elderly, the unemployed and the marginalized
- Adopting an appropriate fiscal policy mix to shift is vital to shifting the frontier of fiscal distribution

in the distribution of socioeconomic and physical facilities (e.g. electricity, water and sanitation, health centres and schools) drive disparity in these three countries. Three factors explain the low poverty-reducing power of growth in Burkina Faso: growth based on sectors with low job-creating capacity; low per-worker productivity in the primary sector; and population increases of more than 3.0 per cent per year. In Ghana, there was a shift out of agriculture (the equalising sector) and a significant expansion of the service sector (the unequalising sector), which by 2014 constituted more than 50.0 per cent of GDP. Indeed, fiscal policies in Burkina Faso are progressive, which explains why its fiscal distributional effectiveness is strongest, and it has a lower (and declining) Gini than Ghana and Tanzania, where fiscal

policies are considered regressive. In Ghana, education is helping to bridge the inequality gap, especially female secondary school enrolment. Wage compression ratio alone accounts for 33.6 per cent of the variations in income inequality among the nine selected countries (including Burkina Faso, Ghana and Tanzania). Increased agricultural productivity plays a critical role in reducing inequality, and demographic transition seems to be associated with higher inequality in the three countries. The role of remittances and ODA varies from country to country; it is strongest in Burkina Faso. Other factors explaining the variation include: joblessness; level of development of the private sector; the extent of corruption and state capture by the elites; level of access to social services; disparity in access to land; and gender disparity in economic and social opportunities.

⁵ Other countries are Benin, Côte d'Ivoire, Niger, Nigeria, Mozambique and Togo.

Expanding equalising social protection interventions to the excluded and marginalized groups is vital to accelerating progress on SDGs and equality.

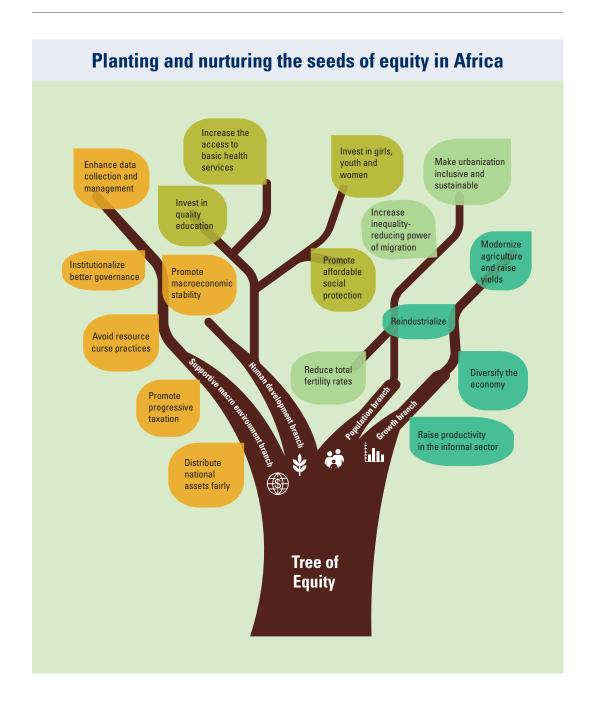
In Chapter 17, the book's editors present conclusions, policy recommendations and suggestions for further work. The chapter notes that if the SDG poverty and inequality objectives are to be achieved, and if policy design is to become increasingly evidencebased, then national statistical offices and international agencies need to massively increase their efforts to generate information on inequality, including gender and ethnic inequalities. Indeed, the informational base for policy formulation remains substantially weaker than in other developing regions. The chapter also discusses key policy issues, including those related to: the modernization of agriculture, such as accelerating yield and productivity per worker; the promotion of value chains using agriculture and the extractive sector as the linchpin of industrialisation; the use of resources from the primary commodity price boom to diversify the economy; the need to provide strong social protection in tandem with the demographic transition, increase human capital and improve its distribution; and the adoption of macroeconomic policies that reverse the deindustrialisation experienced during the last two decades. Raising productivity, improving working conditions within the informal sector, and ensuring that socioeconomic and physical resources are distributed fairly across regions and between urban and rural areas are vital to addressing income disparities. Expanding equalising social protection interventions to the excluded and marginalized groups is vital to accelerating progress on SDGs and equality. Finally, the chapter notes that,

as in other regions, to obtain a better grasp of inequality trends, understanding must ve improved of political movements leading to genuine democracy and reduced corruption, the 'politics of distributive policies' and their impact on inequality.

Issues requiring further attention

As noted earlier, the main book may represent the first attempt to document the levels of, and trends in, average household consumption inequality per capita in the entire region. It also makes important contributions in its detailed discussion of the weaknesses of existing cross-country comparable inequality data, its proposals of strategies to deal with these weaknesses and its suggestions regarding improving data quality on inequality. A large group of UNDP and external experts (including UNDP Regional Bureau for Africa's team of economists) with complementary expertise have been involved in preparing this book, which has made it possible to address a significant number of the issues that are part of the region's inequality problem. This alone is an important achievement. However, it must be complemented by further analytical work in the years ahead. While many key insights that may inspire policy formulation have been discussed in the book, a number of issues remain that need to be investigated further. These issues were not covered adequately in our analysis due to a lack of sufficient time series data, because economic and social theory in these areas is still in its infancy, or because

The first set of issues that require further attention when more data become available include the impact of food prices on inequality and a more detailed analysis of the impact of various types of ODA and cash transfers on inequality and SDG achievement.



A second set of determinants of inequality that has not been treated adequately in this book concerns the circular relationship between population growth, environmental sustainability and income inequality.

the relationships at hand vary substantially across subregions.

The issues that require further attention when more data become available include: the impact of food prices on inequality and a more detailed analysis of the the impact of various types of ODA and cash transfers on inequality and SDG achievement. In addition, a more detailed disaggregation is needed of the impact of a shift in economic structure towards industrialisation and some services subsectors as well as a more explicit analytical framework showing how addressing inequality can accelerate SDG achievement, building on the suggestive discussion included in this book. Many of these issues were included in the narrative of this book and treated quantitatively, but it is difficult to make inferences because it is impossible to test some of the hypotheses econometrically due to data limitations.

Other essential aspects of inequality and their impact on well-being were discussed only marginally. The first concerns gender inequality, which, as mentioned above, is a key source of polarisation in well-being that is not captured by the standard (and dominant) Household Income and Expenditure Budget Surveys. While there are many microstudies that examine the gender bias in specific contexts and for small samples, there are few sufficiently broad databases on income inequality by income receivers or of consumption by gender and age. Administrative records with information on access to among others, health, education and political representation, fill

part of this vacuum and show that gender discrimination has generally declined in terms of access to basic services. However, as noted in Chapters 12-14 on Malawi, Ethiopia, Burkina Faso, Ghana and Tanzania, the available hard evidence (including the influence on well-being of female-headed households in inequality micro-decompositions) also shows that economic discrimination has not changed much and may have increased. Therefore, while the broad effects of gender discrimination are clear and have been included in the analysis, data problems have precluded a clear documentation of the evolution of gender inequality over time.

A second set of determinants of inequality that has not been treated adequately in this book concerns the circular relationship between population growth, environmental sustainability and income inequality. This is due, again, to the lack of compiled datasets on the distribution of environmental resources, but also to thorny theoretical issues. Indeed, the impact of environmental degradation due to overpopulation or an unequal distribution of resources often tends to manifest fully with long time lags. This makes it difficult to measure the quantitative effect of the impact of population growth on environmental degradation and inequality precisely over the long term. Several case studies have documented this relationship, as in Niger (Cornia and Deotti, 2014) and other extreme cases, but capturing this relationship precisely for SSA as a whole remains problematic and requires a well-articulated analysis.

The third set of issues is the politics and political economy of recent policy changes in countries that introduced more progressive taxation, cash transfers, improved social services, infrastructure and support to agricultural modernization in a context of an acceptably egalitarian land distribution and other distributionally progressive measures.

Finally, unlike in analyses of the changes in inequality that have occurred in other regions (see Cornia 2014 on the sharp inequality decline under the Latin American's New Left regimes since 2002), here, the discussion of the policy changes introduced since 1991 lacks a detailed analysis of the features of the political regimes and the political orientation of the governments that have introduced progressive policy reforms. While several chapters in this book emphasise the decline in conflicts and the spread of democracy since 1995, other studies (Stewart, 2014) suggest that ethnic-based patronage has not declined. In addition, a 2015 report on 28 countries of the region, conducted by Transparency International in cooperation with Afrobarometer, estimates that at least 75 million people paid bribes, including to access state-provided basic services, and

that there was a widespread perception that corruption was on the rise. In brief, an analysis is still lacking on whether the process of democratisation has improved the basic rights of citizens and has led to the election of less ethnic-centred and more universalistic and progressive governments in the region. This book does not have a clear picture of the politics and political economy of recent policy changes in countries that introduced more progressive taxation, cash transfers, improved social services, infrastructure and support to agricultural modernization in a context of an acceptably egalitarian land distribution and other distributionally progressive measures. Additional work in these areas is therefore needed, including through the contribution of political scientists who are well-acquainted with the African political systems.

References

The main reference is:

UNDP Regional Bureau for Africa. 2017. Income Inequality Trends in sub-Saharan Africa: Divergence, determinants and consequences. Ayodele Odusola, Giovanni Andrea Cornia, Haroon Bhorat and Pedro Concieção, eds. 2017. New York, UNDP Regional Bureau for Africa.

Other references are:

Alesina, A. and D. Rodrik. 1994. Distributive politics and economic growth. Quarterly Journal of Economics 109(2), 465–90.

Anyanwu, J.C., A.E.O. Erhijakpor and E. Obi. 2016. Empirical analysis of the key drivers of income inequality in West Africa. African Development Review 28(1), 18-38.

Banerjee, A.V. and F. Newman. 1993. Occupational choice and the process of development. Journal of Political Economy 101(2),

Berardi, N. and F. Marzo. 2015. The elasticity of poverty with respect to sectoral growth in Africa. The Review of Income and Wealth. http://onlinelibrary.wiley.com/doi/10.1111/roiw.12. T203/abstract

Birdsall, N. 2006. The World Is Not Flat: Inequality and Injustice in our Global Economy. Helsinki, United Nations University World Institute for Development Economics Research.

Blattman, C., J.C. Jamison and M. Sheridan. 2015. Experimental evidence from cognitive behavioral therapy in Liberia. www.nber. org/papers/w21204

Bourguignon, F. 2003. The growth elasticity of poverty reduction: explaining heterogeneity across countries and time periods. In T. Eicher and S. Turnovsky, eds. Inequality and Growth. Theory and Policy Implications. Cambridge, The MIT Press.

Campante, F.R. and Q. Do. 2006. Inequality, Redistribution and Population. Department of Economics. http://web.stanford.edu/group/ peg/Papers%20for%20call/april06%20papers/Campante.pdf

Casey, K., R. Glennerster and E. Miquel. 2016. Healing the wounds: learning from Sierra Leone's postwar institutional reforms. In Sebastian Edwards, Simon Johnson and David N. Weil, eds. 2016. African Successes, Vol. I: Government and Institutions, pp. 15-32. University of Chicago Press. www.nber.org/chapters/c13387

Cornia G.A. 2014. Falling Inequality in Latin America: Policy Changes and Lessons. Oxford, Oxford University Press.

Cornia, G.A. and L. Deotti. 2014. Milet prices, public policy and child malnutrition: the case of Niger in 2005. Révue d'Economie du Dévéloppement. No.1, pp. 5-36. (in French)

Deaton, A.S. and C.H. Paxson. 1997. The effects of economic and population growth on national saving and inequality. *Demography* 34(1), 97-114.

de la Croix, D. and M. Doepke. 2002. Inequality and Growth: Why Differential Fertility Matters. http://faculty.wcas.northwestern. edu/~mdo738/research/fertdif.pdf

Galor, O. and J. Zeira. 1993. Income distribution and macroeconomics. Review of Economic Studies 60(1), 35–52.

Gymah-Brempong, K. 2002. Corruption, economic growth, and income inequality in Africa, Economics and Governance 3, 183-209.

Hamilton, K., J F. Helliwell and M. Woolcock. 2016. Social capital, trust and well-being in the evaluation of wealth. NBER Working Paper No. 22556.

IMF (International Monetary Fund). 2014. Retribution, inequality and growth. IMF Staff Discussion Note, by Jonathan D. Ostry, Andrew Berg and Charalambos G. Tsangarides www.imf.org/external/pubs/ft/sdn/2014/sdn1402.pdf

2016. Growing apart, losing trust? The impact of inequality on social capital, by Eric D. Gould and Alexander Hijzen. IMF Working Paper.

Jenkins, S.P. 2014. World income inequality databases: comparing WIID and SWIID. IZA Discussion Paper Series No. 8501. Institute for the Study of Labour, Munich.

Lipton, M. 2009. Land Reform in Developing Countries: Property Rights and Property Wrongs. London, Routledge.

Ndikumana, L. 2014. Capital flight and tax havens: impact on investment and growth in Africa. Révue d'Economie du Dévéloppement, 2014/2.

Odusola, A. 2017. Fiscal Space, Poverty and Inequality in Africa. African Development Review 29(S1), 1-14.

Perotti, R. 1996. Growth, income distribution, and democracy: What the data say. Journal of Economic Growth 1(2), 149-87.

Rajan, R. G. and L. Zingales. 2006. The persistence of underdevelopment: institutions, human capital, or constituencies? CEPR Discussion Paper 5867. London, Centre for Economic Policy Research.

Sachs, J. D., J. W. McArthur, G. Schmidt-Traub, M. Kruk, C. Bahadur, M. Faye and G. McCord. 2004. "Ending Africa's Power Trap." *Brookings Papers on Economic Activity*. 1, 117-240. www.brookings.edu/wp-content/uploads/2004/01/2004a_bpea_sachs.pdf

Santos, P. and C.B. Barrett. 2016. The Economics of Asset Accumulation and Poverty Traps, Christopher B. Barrett, Michael Carter and Jean-Paul Chavas, eds. Conference held on 28-29 June 2016. University of Chicago Press. http://basis.ucdavis.edu/wp-content/uploads/2016/01/NBER-tentative-program-1-13-16.pdf

Stewart, F. 2011. Horizontal Inequalities as a Cause of Conflict. A Review of CRISE Findings. World Development Report 2011 Background Paper. https://openknowledge.worldbank.org/handle/10986/9126

_____. 2014. Justice, Horizontal Inequality, and Policy in Multi-Ethnic Societies. In Cornia G.A. and F. Stewart, eds. Towards Human Development: New Approaches to Macroeconomics and Inequality. Oxford, Oxford University Press.

Transparency International. 2015. People and corruption: Africa Survey 2015. www.transparency.org/whatwedo/publication/people_and_corruption_africa_survey_2015

UNDP. 2012. Africa Human Development Report 2012 - Toward a food secure future. New York, UNDP Regional Bureau for Africa.

_____. 2016. Africa Human Development Report 2016 – Accelerating Gender Equality and Women's Development in Africa. New York, UNDP Regional Bureau for Africa.

United Nations Population Division. 2015. World Population Prospects: Key Findings and Advanced Tables, 2015 Revision. New York

United Nations University-WIDER. 2011. Working Paper No. 2011/01. Growth, inequality, and poverty reduction in developing countries: recent global evidence, by Augustin Kwasi Fosu. www.wider.unu.edu/sites/default/files/wp2011-001.pdf

Vanhanen, T. 2014. FSD1289 Measures of Democracy 1810-2014. University of Tampere. www.fsd.uta.fi/en/data/catalogue/FSD1289/meF1289e.html

Voitchovsky, S. 2011. Inequality and economic growth. In Brian Nolan, Wiemer Salveddra and Thimothy Smeeding, eds. The Oxford Handbook of Economic Inequality. Oxford, Oxford University Press.

Annex 1 Table of contents of the book

Pref	ace	
Abd	oulaye Mar Dieye	iii
Ack	nowledgements	vi
PAI	RT I – Inequality Trends and their Interaction with Poverty and Growth	1
1. lr	ntroduction, Motivation and Overview	3
Giov	vanni Andrea Cornia, Ayodele Odusola, Haroon Bhorat and Pedro Conceição	
1.1	Introduction and motivation	3
1.2	Inequality and progress towards achieving the Sustainable Development Goals (SDGs) in	
•	sub-Saharan Africa (SSA)	5
1.3	Methodological approaches	6
1.4	Synopsis of the main findings	7
1.5	Issues requiring further attention	18
A	nequality Levels, Trends and Determinants in sub-Saharan Africa: In overview of main changes since the early 1990s Vanni Andrea Cornia	23
2.1	Background, motivation and approach	23
2.2	Initial conditions: Post-independence income inequality	24
2.3	1991/3-2011 trends in income/consumption inequality	30
2.4	Decomposing total inequality into between- and within-sector inequality	32
2.5	Changes in traditional causes of income inequality, 1991-2011	33
2.6	New factors affecting inequality: A better global economic environment	40
2.7	Domestic endogenous and policy changes	43
2.8	Conclusions	47
ir	Orivers of Inequality in the Context of the Growth-Poverty-Inequality Nexus on Africa: Overview of key issues on Bhorat and Karmen Naidoo	53
2 1	Introduction	E2
3.1	Introduction Crouth poverty and inequality. The African centers	53 54
3.2	Growth, poverty and inequality: The African context	54
3.3	Macroeconomic drivers of inequality: Structural transformation and growth Drivers of inequality in Africa: Microeconomic and institutional considerations	60 64
3.5	Conclusions	71
0.0	Ontologion	7.1

PAF	RT II – Challenges and Issues in Key Sectors and Impact on Inequality	75
	griculture, Rural Poverty and Income Inequality in sub-Saharan Africa	77
4.1	Introduction	77
4.2	The current state of African agriculture	79
4.3	Agriculture, poverty and inequality: An overview of emerging issues from the literature	85
4.4	Model specification and analysis of empirical findings	89
4.5	Emerging lessons for policy options and conclusions	95
5. l	Inderstanding the Determinants of Africa's Manufacturing Malaise	103
Hard	oon Bhorat, François Steenkamp and Christopher Rooney	
5.1	Introduction	103
5.2	Evidence of structural transformation in Africa	104
5.3	Methodology and data description	117
5.4	Estimating the determinants of Africa's manufacturing performance	119
5.5	Conclusions and policy recommendations	123
a	esource Dependence and Inequality in Africa: Impacts, consequences nd potential solutions oon Bhorat, Grieve Chelwa, Karmen Naidoo and Benjamin Stanwix	129
6.1	Introduction	129
6.2	The extractives boom and inequality	130
6.3	Drivers of inequality in resource-dependent countries	134
6.4	Illicit financial flows as a threat to development in Africa	138
6.5	Cutting the extractives-inequality link	143
6.6	Conclusions	148
	iscal Policy, Redistribution and Inequality in Africa	155
7.1	Introduction	155
7.2	Inequality in Africa in the context of the Sustainable Development Goals	156
7.3	Overview of fiscal policies and distributions in Africa	162

Annex 1 Table of contents of the book

7.4	Distributional effectiveness of fiscal policy in Africa	167
7.5	Analysis of the linkage between fiscal policy, distribution and inequality	168
7.6	Conclusions	175
8 S	ocial Protection and Inequality in Africa: Exploring the interactions	179
	oon Bhorat, Aalia Cassim, Arabo Ewinyu and François Steenkamp	173
8.1	Introduction	179
8.2	Expenditure on social protection	180
8.3	Social protection determinants	186
8.4	Empirical analysis	189
8.5	Conclusions	197
9. In	ncome Inequality and Population Growth in Africa	203
Ayo	dele Odusola, Frederick Mugisha, Yemesrach Workie and Wilmot Reeves	
9.1	Introduction	203
9.2	Overview and demographic trends in Africa	204
9.3	Linkage between population variables and inequality: An overview from the literature	207
9.4	Methodology, data and data sources	209
9.5	Empirical evidence	210
9.6	Policy implications and conclusions	213
10. l	Inequalities and Conflict in Africa: An empirical investigation	221
Ayo	dele Odusola, Amarakoon Bandara, Rogers Dhliwayo and Becaye Diarra	
10.1	Introduction	221
10.2		222
10.3		228
10.4	Model specifications and empirical results	233
10.5	Policy implications and conclusions	239
11.	Inequality, Gender and Human Development in Africa	244
	ntanu Mukherjee, Angela Lusigi, Eunice Kamwendo and Astra Bonini	
11.1	Introduction	245
11.2	Linkages and drivers of inequality in income and human development	246

11.0	Manageria and its in human day alarment	250
11.3	Measuring inequality in human development	250
11.4	Exploring trends in human development and income inequality	254
11.5	Policy response to reduce inequality in human development and achieve Agenda 2063 and the Sustainable Development Goals	262
	and the Sustamable Development Goals	202
PAR	RT III – Country Case Studies	269
12. 1	The Dynamics of Income Inequality in a Dualistic Economy: Malawi over 1990-2011	270
Giov	anni Andrea Cornia and Bruno Martorano	
12.1	Context	271
12.2	The colonial origins of income inequality and its evolution over time	272
12.3	Independence and the adoption of an agriculture-led development model	275
12.4	Population growth	279
12.5	Testing the 'suboptimal structural transition hypothesis' through micro-decompositions	281
12.6	Impact of economic policies on inequality	284
12.7	Summary	289
1	Inequality and Growth in an Agricultural-led Development Model: The case of Ethiopia over 1995-2011	295
Giov	anni Andrea Cornia and Bruno Martorano	
13.1	Background, motivation and objectives of the study	295
13.2	Trends in per capita consumption inequality	296
13.3	Rural institutions and policies, and their impact on growth and inequality	298
13.4	Determinants of inequality changes	301
13.5	Summing up, policy conclusions and suggestions for further research	313
C	Drivers of Income Inequality in Burkina Faso, Ghana and the United Republic of Tanzania: A comparative analysis	317
Ayoc	dele Odusola, Radhika Lal, Rogers Dhliwayo, Isiyaka Sabo and James Neuhaus	
14.1	Introduction	317
14.2	the state of the s	ic
	of Tanzania	318
14.3		323
14.4	Emerging lessons and conclusions	335

Annex 1 Table of contents of the book

	RT IV – Measurement and Econometric Investigation of Determinants	242
01 11	nequality in sub-Saharan Africa	343
	Building an Integrated Inequality Dataset and the 'Seven Sins' of Inequality Measu in sub-Saharan Africa	rement 345
Giov	anni Andrea Cornia and Bruno Martorano	
15.1	Introduction	345
15.2	Building a dataset of synthetic inequality statistics	347
15.3	Limitations of the IID-SSA and the 'seven sins of inequality measurement' in sub-Saharan Africa	
15.4	Conclusions	363
13.4	Conclusions	303
16 /	An Econometric Investigation of the Causes of the Bifurcation of Within-Country	
	nequality Trends over 1991-2011 in sub-Saharan Africa	369
	anni Andrea Cornia	
0.01		
16.1	Introduction	369
16.2	Theoretical framework and factors affecting consumption inequality in sub-Saharan Africa	371
16.3	Dataset, variables description and estimation strategy	383
16.4	Conclusions, policy recommendations and scope for further research	387
PAR	T V - Policy Considerations and Conclusions	397
17. (Conclusions and Policy Recommendations	399
Giov	anni Andrea Cornia, Ayodele Odusola, Haroon Bhorat and Pedro Conceição	
17.1	Introduction	399
17.2	Modify the regional 'pattern of growth' followed between 1999 and 2015	400
17.3	Tackle the population problem	408
17.4	Human development as a source of growth and equalization of opportunities and incomes	412
17.5	Expanding equalising social protection or assistance	413
17.6	Reducing inequality to accelerate the achievement of the SDGs in poor countries	413
17.7		414
17.8	Promote political stability, democracy and better governance	415
17.9	Enhance data collection for the formulation of policies aimed at reducing inequality	416
	5	
Glos	sary	419
	of Figures, tables, boxes, infographics and annexes	427

Annex 2 Acronyms and abbreviations

FDI	Foreign Direct Investment
GDP	Gross Domestic Product
GDP/c	Gross Domestic Product per capita
GII	Gender Inequality Index
GNI	Gross National Income
HBS	Household Budget Survey
HDI	Human Development Index
IID-SSA	Integrated Inequality Dataset for SSA
ILO	International Labour Organization
IMF	International Monetary Fund
MDGs	Millennium Development Goals
MICs	Middle-income Countries
MICS	Multiple Indicator Cluster Surveys
MPI	Multidimensional Poverty Index
ODA	Official Development Assistance
0ECD	Organisation for Economic Co-operation and Development
PPP	Purchasing Power Parity
SDGs	Sustainable Development Goals
SIGI	OECD's Social Institutions and Gender Index
SPL	Social Protection and Labour
SSA	Sub-Saharan Africa
SWIID	Standardized World Income Inequality Database
TFR	Total Fertility Rate
UN-WIDER	United Nations University World Institute for Development Economics Research
UNDP	United Nations Development Programme
WIID	World Income Inequality Dataset

SUSTAINABLE GALS DEVELOPMENT







































United Nations Development Programme Regional Bureau for Africa One United Nations Plaza New York, NY 10017

africa.undp.org

Sub-Saharan Africa (SSA) recorded a remarkable economic performance in the first 15 years of the 21st century, which reversed the decline of the prior 25 years. This achievement was accompanied by a perceptible, modest, but uneven decline in aggregate poverty driven by, the variation of inequality levels and trends among the African countries. This book, an outcome of a comprehensive study of income inequality in SSA, provides a thorough documentation of inequality levels and trends in the region in order to better understand the slow and varying rate of poverty reduction. It proposes hypotheses to account for this experience and draws relevant lessons that could help accelerate reduction in income disparities.

The book proposes an equity pathway built on four pillars: promoting inclusive growth pattern such as raising productivity in the informal sector, diversifying the economy, re-industrializing and modernize agriculture, and raising yields, which is central to reducing income disparity; addressing population pressure (promote virtuous population policies, increase inequality-reducing power of migration and make urbanization inclusive) is key; accelerating human development including investing in quality education, increasing access to basic health service, and investing in girls, youth and women; and finally, institutionalizing a supportive macro-economic environment, especially fair distribution of national assets, promoting progressive taxation, avoiding the resource curse, institutionalizing better governance and enhancing data collection and management.

The quotations below from selected African and the United Nations leadership provide the value addition of this book.

"As long as poverty, injustice and gross inequality persist in our world, none of us can truly rest...... We must work together to ensure the equitable distribution of wealth, opportunity, and power in our society." – Nelson Mandela, former President of South Africa

"There remain huge disparities between and within countries. Within countries, rural poverty remains unacceptably high while urban poverty is extensive, growing, and underreported by traditional indicators"..."Inequality can be tackled. Public spending on high-quality education and health care reduces inequality." – Uhuru Kenyatta, President of Kenya

"A lack of viable institutions, the lack of diversity in economies, the lack of mature political institutions, the lack of equity in many of the societies, managing endowment of natural resources well. All of these create the inequalities in society that leads to the descent, and could lead to a breakdown in the social order." – Ellen Johnson-Sirleaf. President of Liberia

"Fighting poverty and social inequalities also means ensuring national solidarity to support those among us who are most in need, and to improve access to health care for all." – Macky Sall, President of Senegal

"Globalization and technological progress fostered extraordinary economic growth and created conditions for unparalleled reduction of extreme poverty and generalized improvement of living standards. But their unbalanced nature led to high income concentration and extreme inequality, and made exclusion even more intolerable." – António Guterres, Secretary-General of the United Nations

"It is critical that, across the world, we focus on those furthest behind first. Because in all regions, the rising tide of optimism and empowerment, has not yet reached everyone." – Amina Mohammed, United Nations Deputy Secretary-General

"When women are able to live in a safe and secure environment, they can participate effectively in the economy and society. This helps overcome poverty, reduces inequalities and is beneficial for children's nutrition, health and school attendance. Every woman and girl has the right to live in safety in her home and community." — Helen Clark. former UNDP Administrator

"Two decades of underinvestment in agriculture, growing competition for land and water, rising fuel and fertilizer prices, and climate change have left smallholders less able to escape poverty." – Achim Steiner, UNDP Administrator

"As remarkable as economic growth has proven to be in Africa, the effectiveness of growth in reducing poverty in Africa has been historically low, as initial income distribution plays a dramatic role on the impact of growth on poverty reduction. Slow productivity growth in the rural sector – where the majority of the labour force in the region still works – is a key factor of the lack of diversification and limited impact of growth on poverty." – Tegegnework Gettu, UNDP Associate Administrator

"Extreme inequality is detrimental to growth and development, as well as to peace and security. To achieve the 2030 Agenda, governments, private sector actors, civil society organizations and development partners must focus on rapidly reducing poverty and income disparities simultaneously." – Abdoulaye Mar Dieye, UNDP Assistant Administrator and Director, Regional Bureau for Africa.

"Inequality is the defining issue of our time. When people are treated unequally in terms of their rights, capabilities and opportunities, human rights are violated, human development is shrunk and human potentials are stunted. In the ultimate analysis, inequality is an issue of social justice." – Selim Jahan, Director, UNDP Human Development Report Office

ISBN: 978-92-1-126424-1

